

Investor Presentation

September 2023

A¹Group



Cautionary statement

This presentation contains forward-looking statements. These forward-looking statements are usually accompanied by words such as >believe<, >intend<, >anticipate<, >plan<, >expect< and similar expressions or by >outlook<. Actual events may differ materially from those anticipated in these forward-looking statements as a result of a number of factors. Forward-looking statements involve inherent risks and uncertainties. A number of important factors could cause actual results or outcomes to differ materially from those expressed in any forward-looking statement. Neither Telekom Austria AG nor the A1 Group nor any other person accepts any liability for any such forward-looking statements. A1 Group will not update these forward-looking statements, whether due to changed factual circumstances, changes in assumptions or expectations.

Alternative performance measures are used to describe the operational performance. Please therefore also refer to the financial information presented in the Consolidated Financial Statements, as well as the reconciliation tables provided in the Earnings Release. This presentation was created with care and all data has been checked conscientiously. Nevertheless, the possibility of layout and printing errors cannot be excluded. The use of automated calculation systems may give rise to rounding differences.

This presentation does not constitute a recommendation or invitation to purchase or sell securities of A1 Group. Telekom Austria AG is the mother company of the A1 Group.



Promoting a more sustainable way of life through digitalization

- Leading telco across CEE •
- System-critical infrastructure: fixed-line and mobile networks, data centers
- Leverage the potential provided by megatrend digitalization
- Strong growth performance, solid balance sheet
- Well-balanced performance: stability in Austria, growth in CEE
- Sustainable dividend policy, well covered by FCF
- Among the best rated European Telcos by S&P and Fitch ٠





stainalytics, a Mornin mpany, is a leading indepe m, has recognized Telekor Austria as a Sustainalytics ESG To

18 thousand Employees (FTEs)



Regional coverage

	Inhabitants (million)	GDP/capita (in \$)		Ibscribers rket position)		GUS rket position)
Austria	9.0	67,900	5.2	#1	2.9	#1
🔵 Bulgaria	6.5	33,600	3.8	#1	1.2	#2
Croatia	3.9	40,400	2.0	#2	0.7	#2
Belarus	9.2	22,600	4.9	#2	0.8	#2
Serbia	6.8	23,900	2.4	#3	-	
🦢 Slovenia	2.1	50,000	0.7	#2	0.2	#4
N-Macedonia	2.1	20,200	1.1	#1	0.4	#2

RGU = Revenue Generating Unit;

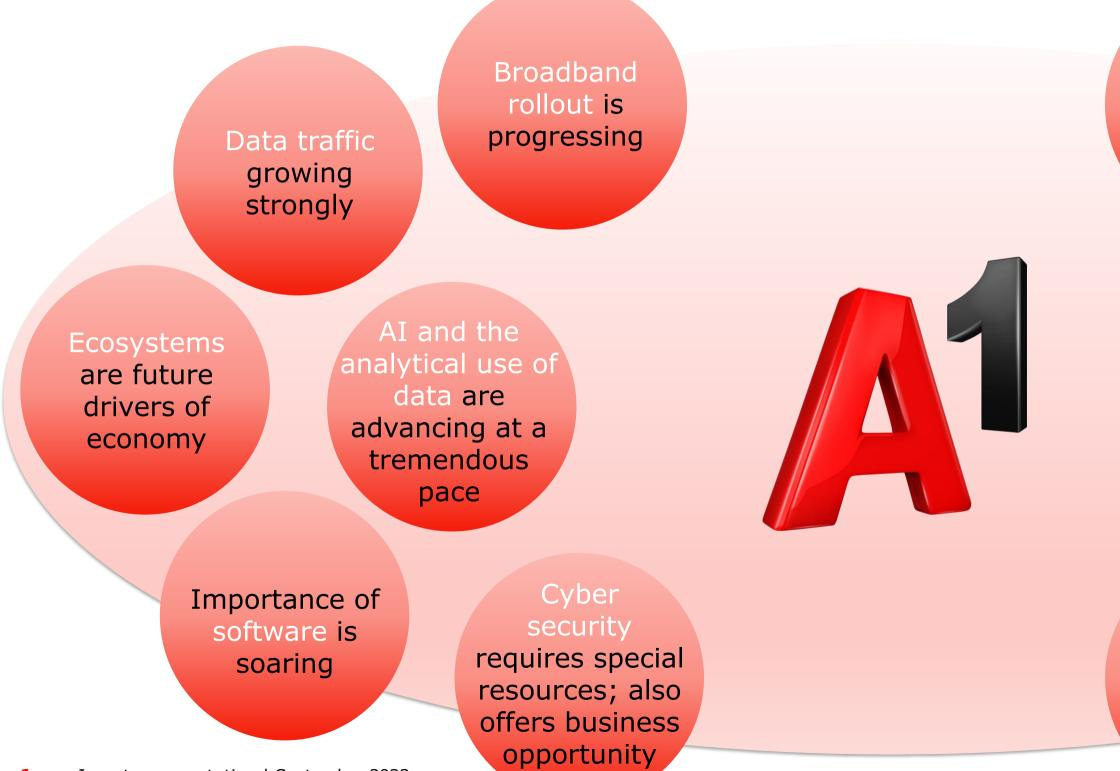
Source for inhabitants as well as GDP/capita (PPP, current international \$): <u>https://data.worldbank.org</u> (August 16, 2023); data for most recent year: 2022

4 Investor presentation | September 2023





Trends that influence telcos and A1's strategy





Competitive landscape is expanding

ESG aspects a mandatory requirement to compete in the market


Telcos enable access to metaverse + offer additional services there Sustainability a factor in decision making

Separating business areas (attractive to other investors)

E2E customer experience a key differentiator



Key performance drivers



IT services e.g., applications, data centers, analytics Security data/mobile/object security Communication e.g., private branch exchange, healthcare Integrated sector solutions e.g., smart metering, IoT One to all approach e.g., TV platform, IoT portfolio, data2impact

From silos into expertise hubs e.g., One Security, cloud

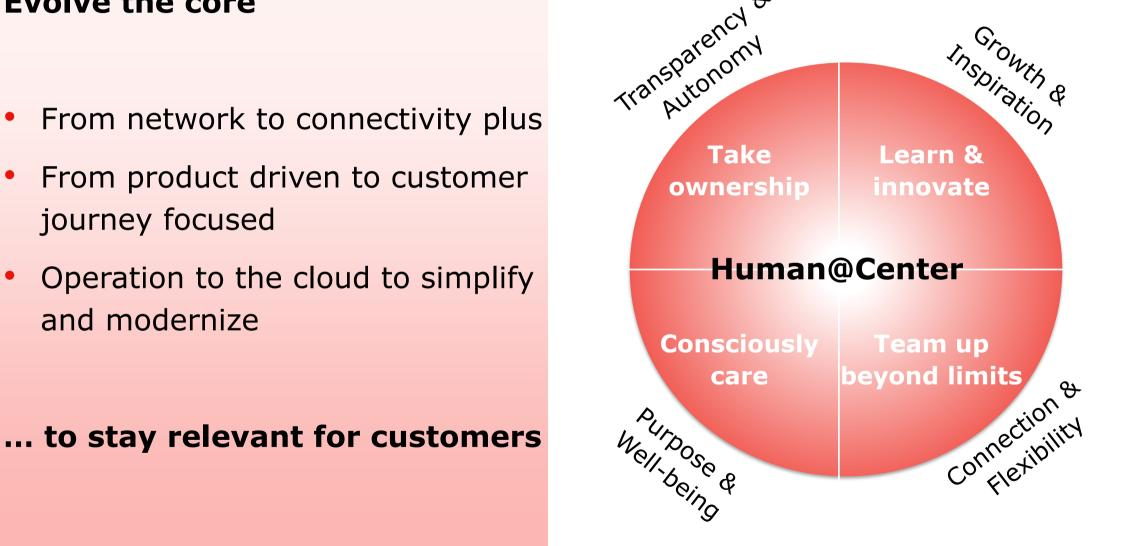
Standardized back-end for supporting systems e.g., OneSAP, Workday



Strategy follows the vision: Empowering digital life

Evolve the core

- From network to connectivity plus •
- From product driven to customer • journey focused
- Operation to the cloud to simplify and modernize



ESG

Brand

Explore the new

- Scaling-up the portfolio
- Develop eco-systems and partnerships to enrich capabilities
- Expertise hubs to master execution

... to discover new growth opportunities

Security



Jowers spin-off

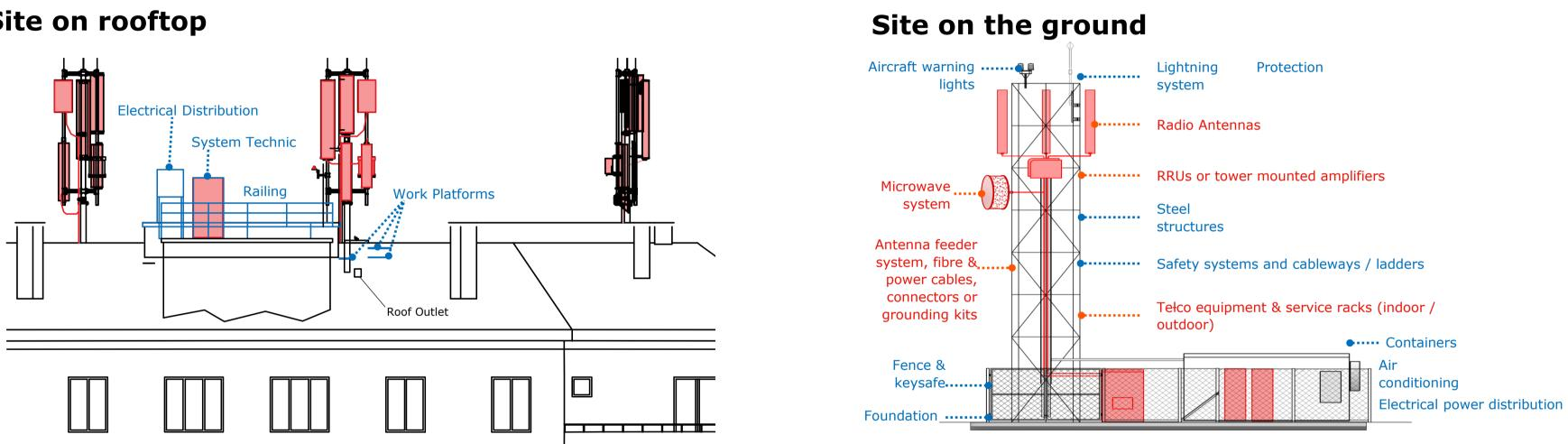



What is included in the Transaction

Passive Infrastructure > Transferred to EuroTeleSites

Active Infrastructure > Retained by A1

Site on rooftop





- Simple constructions without technological advantage for telcos.
- Tower business comprises passive elements vs. active components that remain with A1. •
- Added value is only created by installing the transmission and technology equipment.



A1's tower business EuroTeleSites is an attractive business in its own right, but not a core A1 business

Cornerstones of the A1 tower business

- A1 tower business (excl. Belarus) to be spun-off in 2023.
- EuroTeleSites is planned to be listed on Vienna Stock Exchange. Planned listing day: September 22, 2023 \bullet

KPIs (pro-forma 2022)

- Total revenues: about € 232 mn
- EBITDAaL: about € 127 mn ۲
- CAPEX of around € 60 mn p.a. on average over next 5 years

Portfolio as of June 30, 2023

	Austria	Bulgaria	Croatia	Serbia
# Macro Sites	6,098	2,729	1,540	1,620
# Micro Sites	1,418		54	
Total	7,516	2,729	1,594	1,620

Total	North Macedonia	Slovenia
13,225	484	754
1,472		
14,697	484	754

Transaction rationale | Advantages for main stakeholders



- Focus on core telecoms business
- Efficient **budget allocation**
- Reduction of financial liabilities by € 1 bn

EuroTeleSItes

- Increased **flexibility** to drive commercialisation
- Leaner structures for efficient management
- Independent company



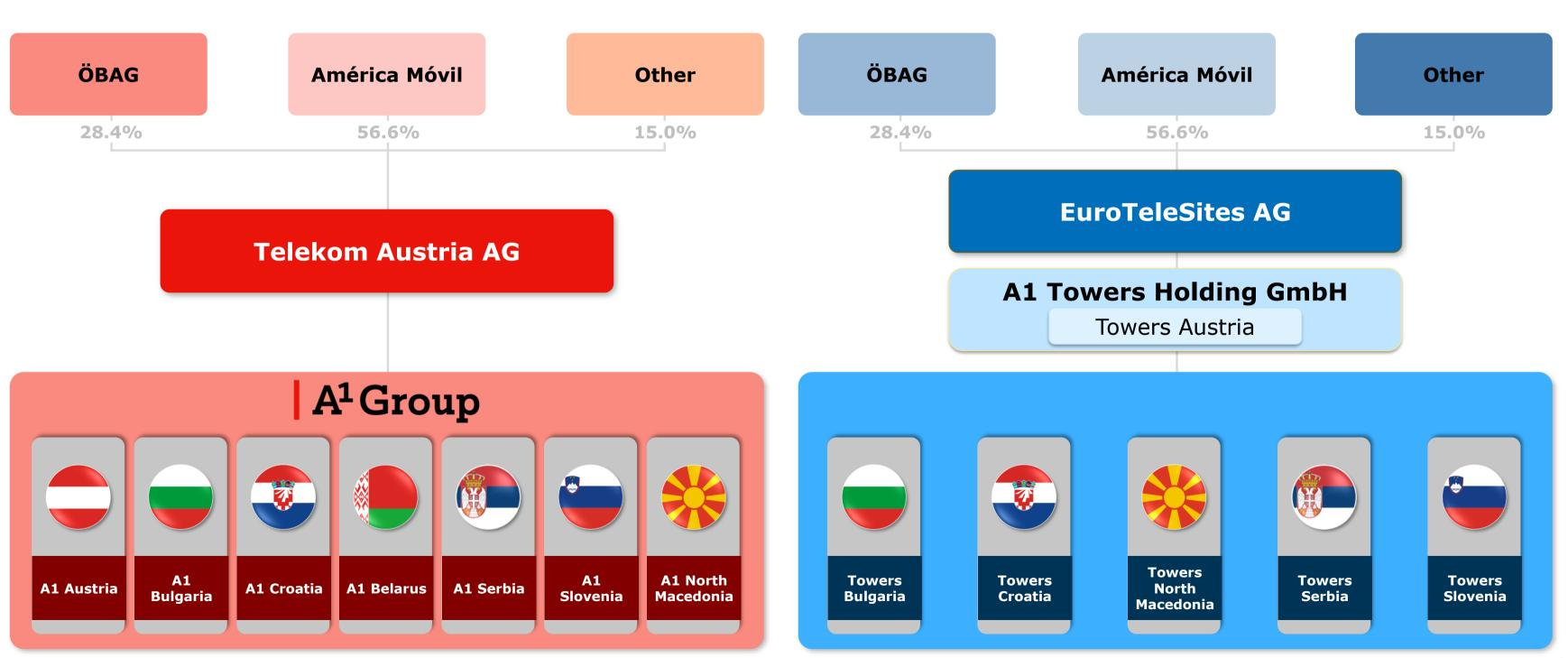
Shareholders

- Higher multiples
- A1 with sustainable dividend policy
- EuroTeleSites is strongly
 deleveraging A1
- A1 and EuroTeleSites with robust free cash flows



Situation post proportionate spin-off

(simplified representation)





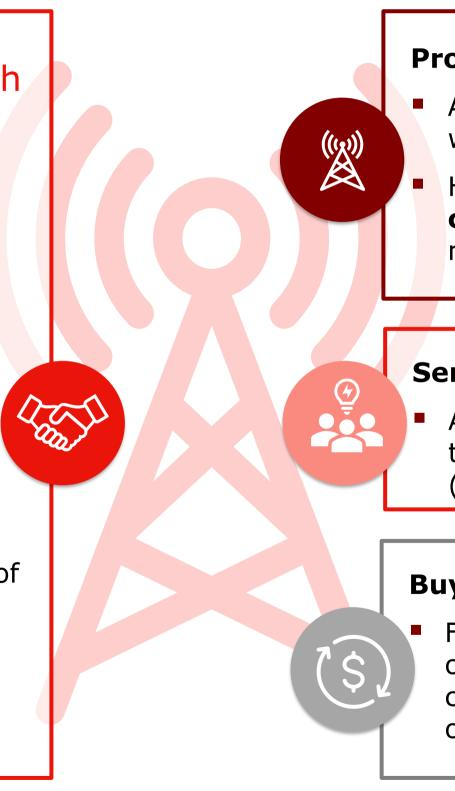
Future legal relationship of A1 Group and EuroTeleSites

A1 will remain closely associated with EuroTeleSites as its anchor tenant

- Contract Duration: indefinite, however, termination is possible
- by A1 at the end of the 8^{th} , 16^{th} , 24^{th} contract years
- by **EuroTeleSites** for the first time at the end of the 24th contract year
- by **both parties** at the end of a calendar _ year following the 24th contract year (with a 36-month notice period)

Inflation protection

- Rent and other price elements to be 85% of CPI, subject to a cap of **3%** per year
- Prices for steel components to be adjusted according to the **steel price index**



Providers

- A1 is **free to choose** tower providers, whether EuroTeleSites or 3rd TowerCos
- However, A1 currently plans to roll out c.1,000 sites with EuroTeleSites over the next **5 years**

Services

A1 will temporarily provide certain services to EuroTeleSites at **arm's length prices** (e.g., SAP-related matters)

Buyback right

For A1 on a country-level basis in the event of operational or financial difficulties e.g., certain difficulties threatening the existence of the company or any EuroTeleSites opco



Effects of the spin-off on A1 Group (annualized view)





Balance Sheet

Financial debt: Reduced by € 1 bn

Total assets: +7%

Mainly due to higher lease liabilities and right-of-use-assets (for towers)

Net debt (excl. leases)/EBITDAaL:

Falls by more than half to **0.4x**

Net debt (incl. leases)/EBITDA:

Increases to about **1.3x**

Profit & Loss

Revenue: -0.2% from transfer of third-party tower rentals to EuroTeleSit

EBITDA: +1% from OPEX savings

EBITDAaL: -11% from IFRS 16 (leases) impact

EBIT: -9% from lower D&A

Net result: -14%

lower interest on financial debt; higher interest on right-of-use-assets; slight reduction of income tax

Low operational impact | No impact on A1 Group's dividend policy | € 1bn debt reduction for A1



Cash Flow

te	S

Free cash flow: Lower by \in 60 mn per year (average)

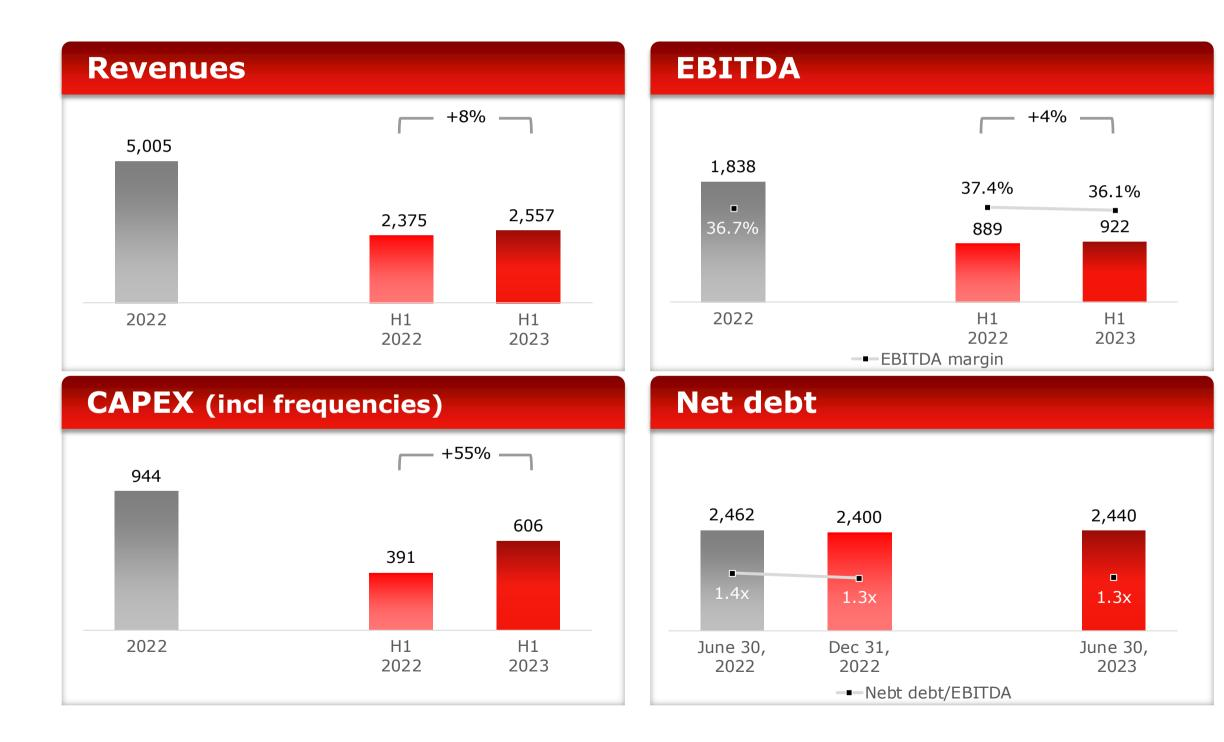
One-time effect on profitability in O3 2023: Stamp tax for lease contract of about € 36 mn not included.

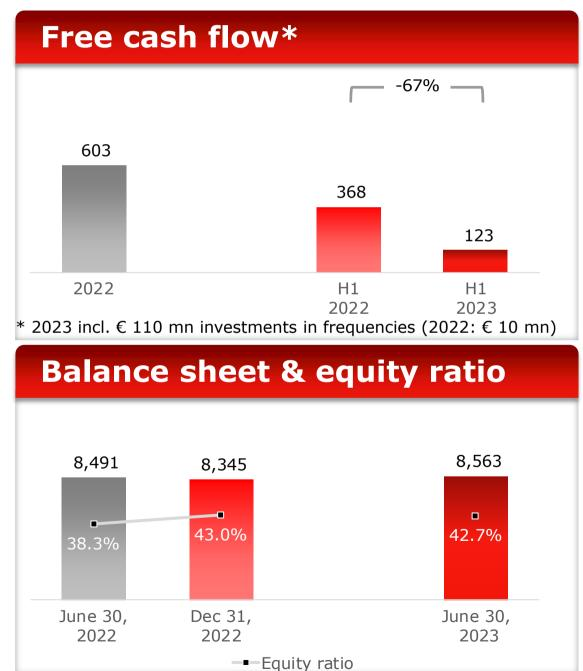




Recent financial performance

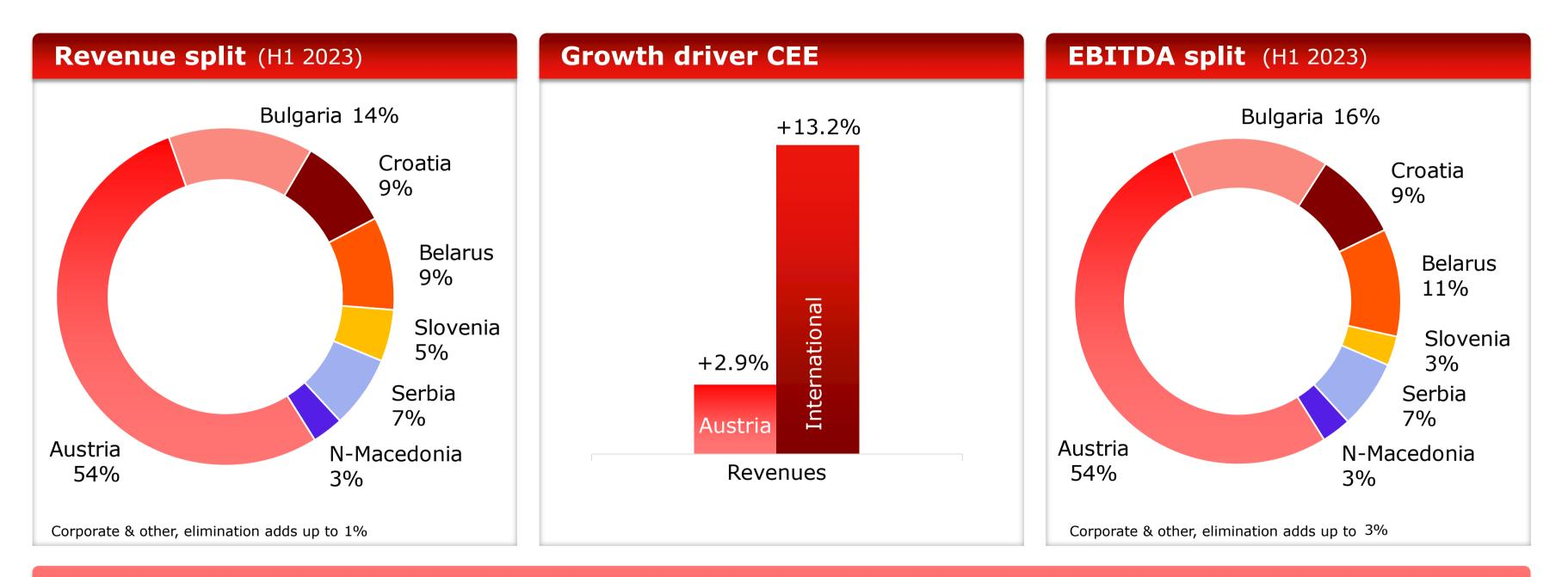
(Unless otherwise stated, in € mn)







Well-balanced performance across geographic footprint

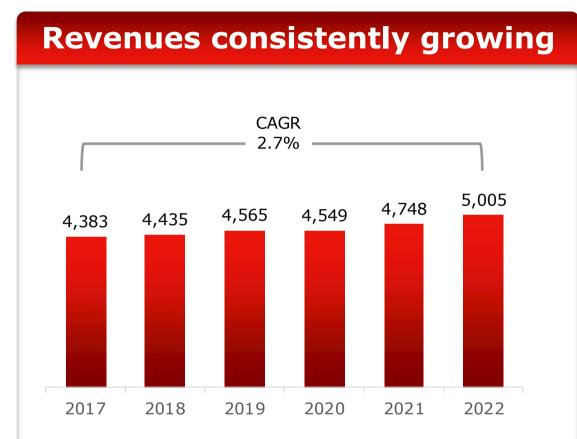


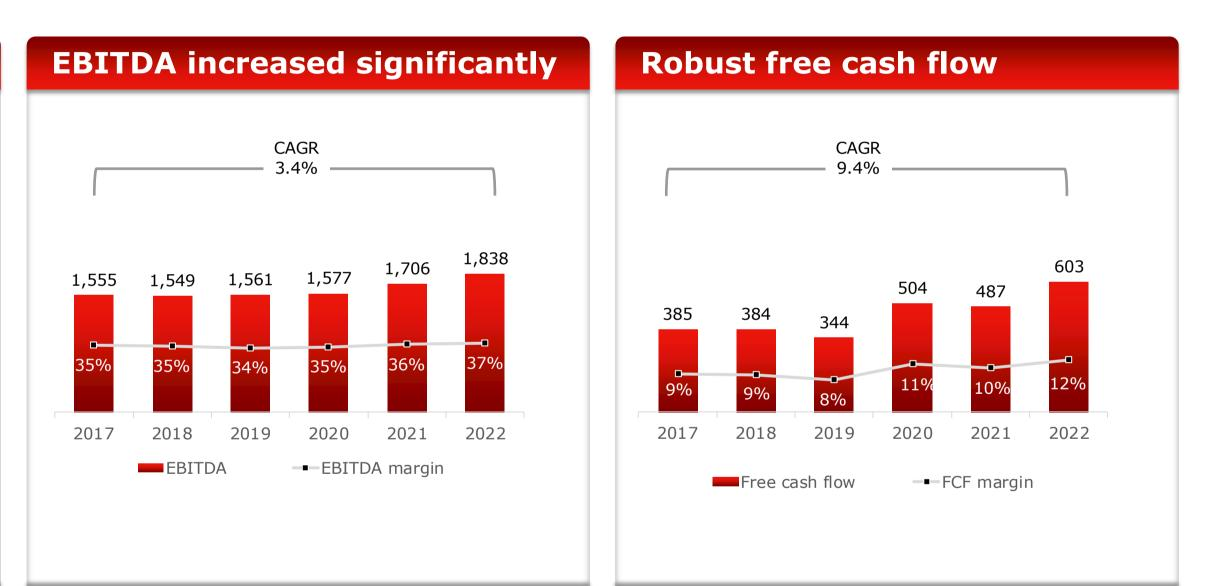
Business in Austria brings stability to the A1 Group, international business growth.



Sustainable growth and strong free cash flow development

(Unless otherwise stated, in € mn)



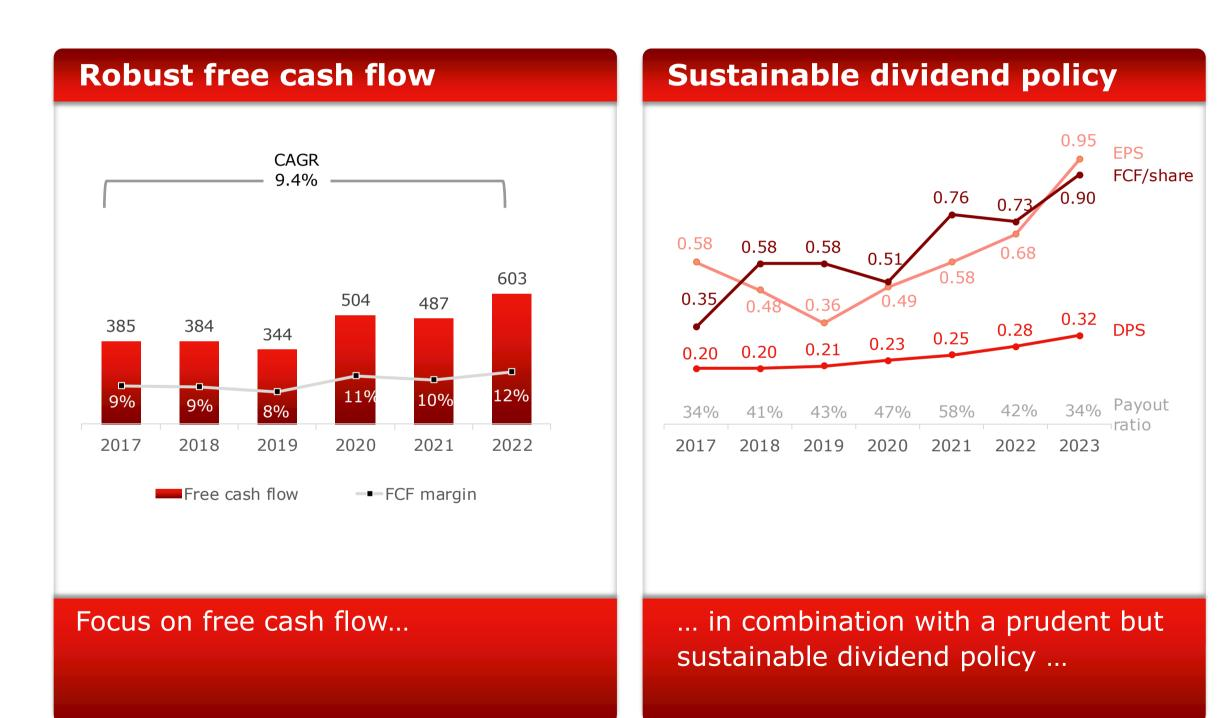


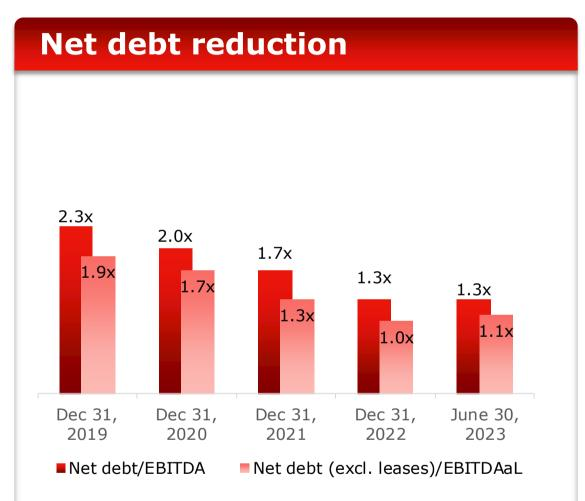
Steady top-line growth 5.4% Y-o-Y growth in 2022 Revenue growth and careful cost management have driven consistent improvement in profitability... ... leading to higher free cash flows



A1 has decreased net debt significantly

(Unless otherwise stated, in € mn)

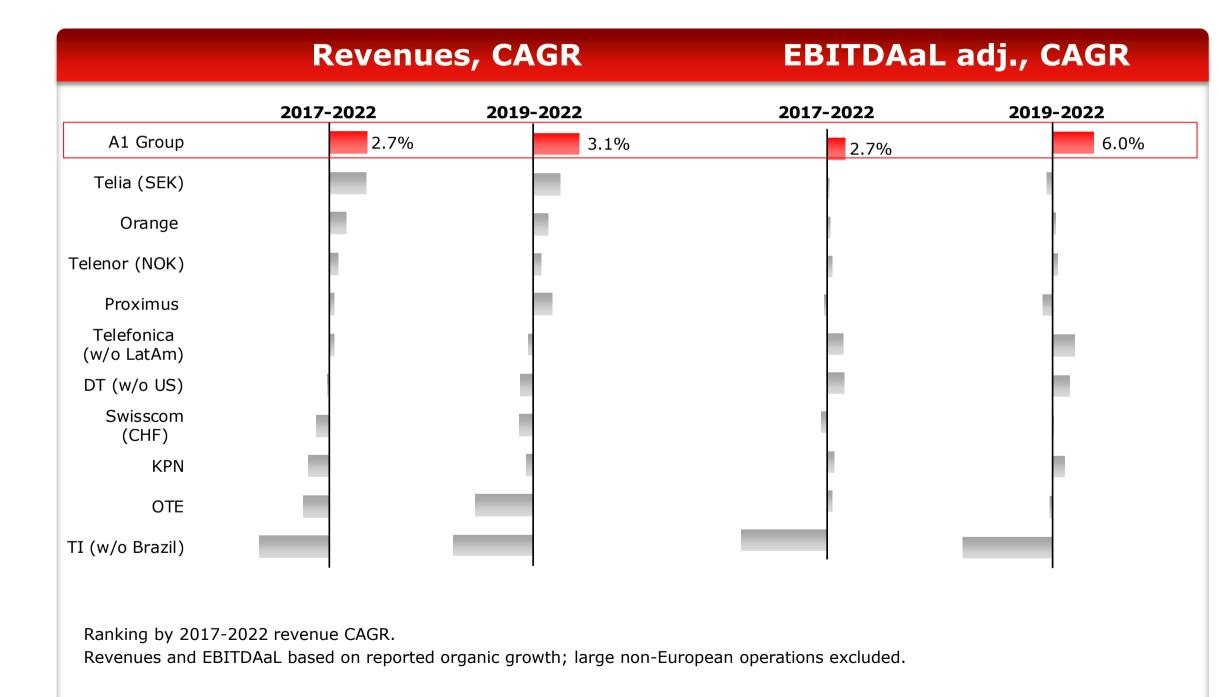




... enabled A1 to strongly deleverage. This provides financial flexibility for the future.



Strong growth performance within peer group in Europe

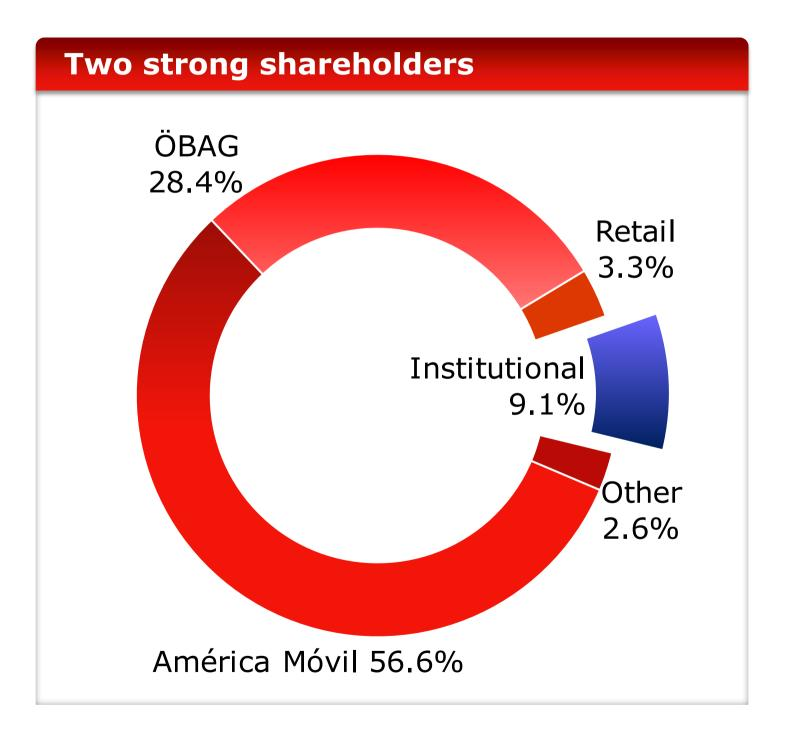


Standard & Poor's rating				
AA+				
AA				
AA-				
A+				
А	Swisscom +			
A-	A1 Group	Telenor +		
BBB+	Orange	DT	Telia	Proximus +
BBB	KPN		OTE	
BBB-			Telefonica	
BB+				
BB				
BB-				
B+		Telecom Italia		
В				
As of September 1, 2023 • Positive outlook				
As of September 1, 2023				
+ Government/group support			• Stable ou	
			Negative	outlook





Shareholder structure



ÖBAG (Österreichische Beteiligungs AG)

- generations.
- •

América Móvil

- Total revenues € 45 bn
- •
- 73 million RGUs

ÖBAG: independent holding company of state assets. Mission is to preserve and grow its investments for

Investment portfolio includes also: OMV, Verbund, Post, Casinos Austria, etc.

Leading telco in Latin America

300 million mobile customers

Listed at the Mexican Stock Exchange and NYSE



Syndicate agreement between América Móvil and OBAG

On February 6, 2023, both parties agreed on a new syndication agreement with a term of 10 years. The publicly known cornerstones of this agreement are the following:

General

- Headquarters to remain in Austria
- Commitment to the listing at the Vienna Stock Exchange
- Free float of at least 10%
- Continued investment program (2022-2031) of € 1 bn for the broadband roll-out in Austria, in particular fiber

Management Board

- Currently 2 members (maximum 3 members)
- CEO nominated by América Móvil
- Deputy CEO nominated by ÖBAG
- Potential third member nominated by América Móvil

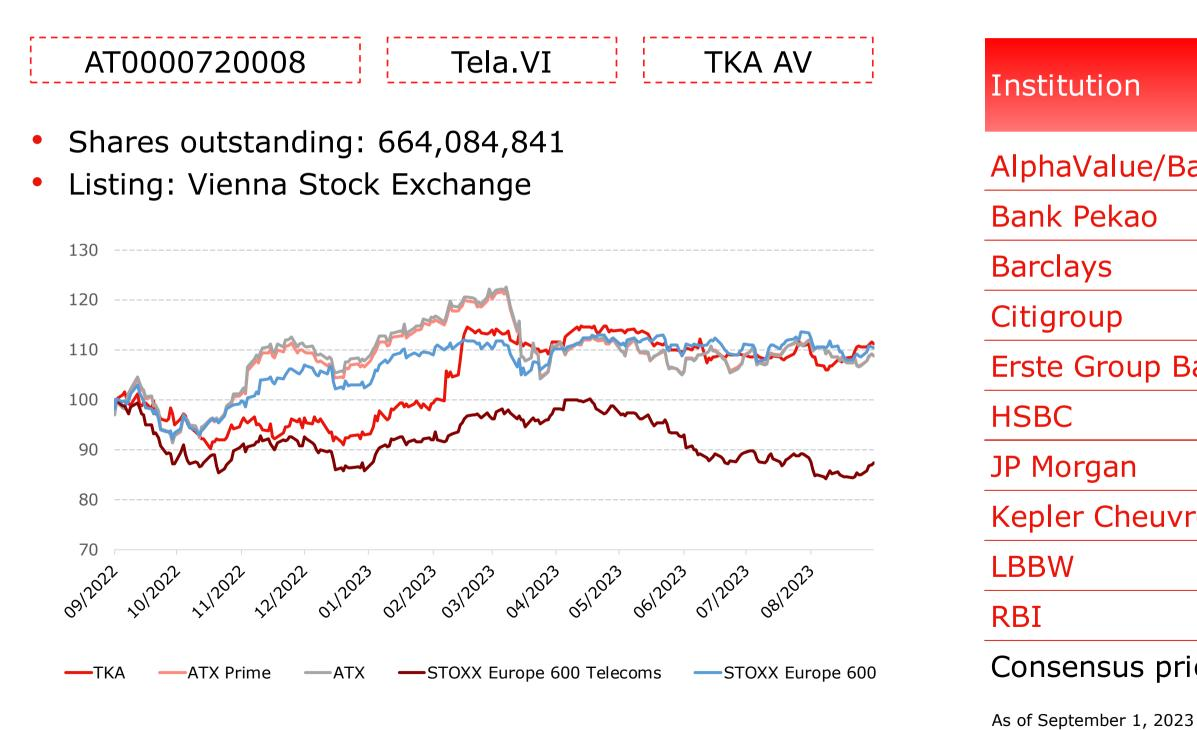
- ÖBAG:
 - 2 members
- América Móvil: 8 members

Supervisory Board (members elected by shareholders)

Right to nominate the Chairperson



Share price



1	Rating	Price (€)
e/Baader Europe	Buy	9.98
10	Buy	8.50
	Neutral	7.60
	suspended	suspended
ıp Bank	Buy	8.50
	Buy	8.00
	suspended	suspended
euvreux	Buy	9.00
	Buy	8.50
	Buy	10.00
s price target		8.76

Consensus price target

ð./0





Source Sustainalytics. Sustainalytics, a Morningstar company, is a leading independent ESG research, ratings and data firm, has recognized Telekom Austria as a Sustainalytics ESG Top Rated Compared





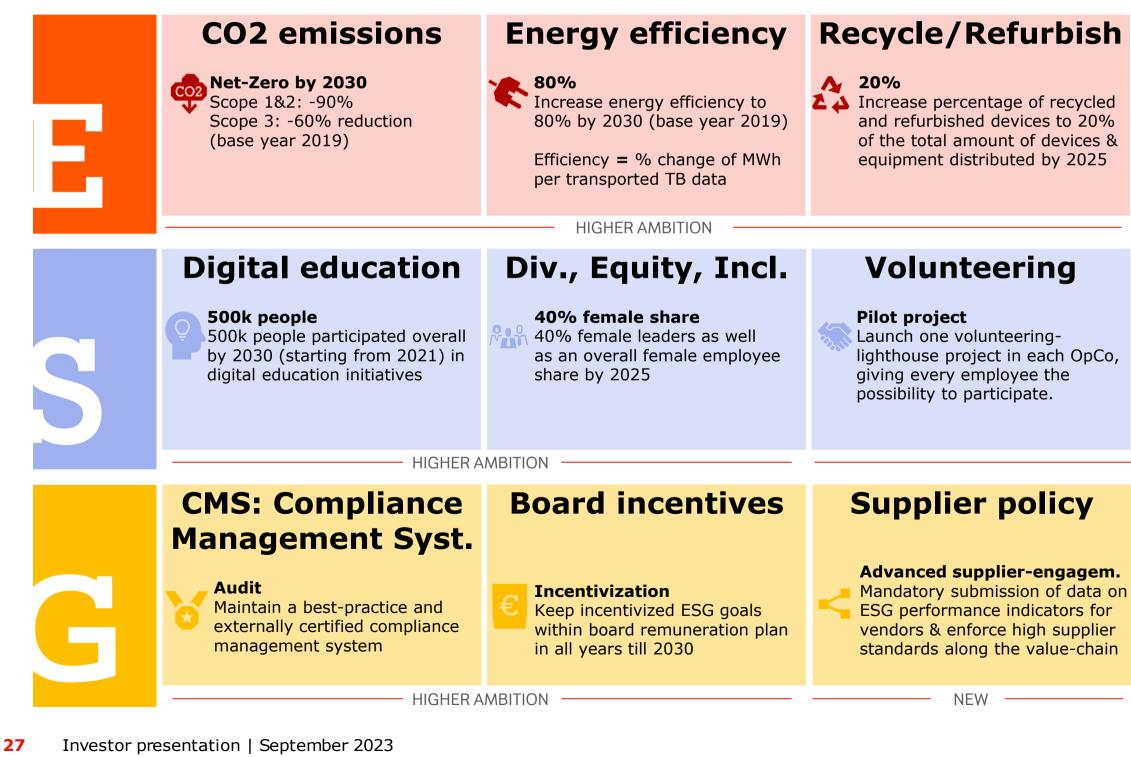
RESEARCH LLC OR ITS AFFILIATES ("MSCI") DATA, AND THE USE OF MSCI LOGOS, TRADEMARKS, SERVICE MARKS OR INDEX NAMES HEREIN, DO NOT CONSTITUTE A SPONSORSHIP, ENDORSEMENT, RECOMMENDATION, OR PROMOTION OF TELEKOM AUSTRIA BY MSCI. MSCI SERVICES AND DATA ARE THE PROPERTY OF MSCI OR ITS NFORMATION PROVIDERS, AND ARE PROVIDED 'AS-IS' NAD WITHOUT WARRANTY. MSCI NAMES AND LOGOS ARE TRADEMARKS OR SERVICE MARKS OF MSCI.







ESG: 2023 strategy update – key objectives



า	Waste reduction	Product reuse
d %	Zero-waste to landfill Obtain carbon trust "Zero waste to landfill" certificate by 2030	 Pilot project Launch one reuse-lighthouse project in each OpCo where they trail one out of three options: Resell Repair Reuse
	NE	
	Gender pay gap	Employee learning
),	Close gender pay gap Standardize measure and reduce gender pay gap	40h learning Increase employee learning hours to reach an average of 40h per employee by 2030

NEW





Outlook for FY 2023



Revenues:

- Main growth drivers: value-protecting pricing measures, upselling in the retail business, development of Solutions & Connectivity
- Dampening effects: decline in voice, international wholesale in Austria, interconnection - Furthermore, roaming is expected to grow but much less than in 2022; Belarusian ruble is expected to depreciate against the euro, STEMO consolidated in the previous year from September onwards
- CAPEX does not include investments in spectrum or acquisitions. In 2023, A1 Group invested € 110 mn in spectra in Croatia; further auctions are expected in particular in Bulgaria.



A1 ambitions 2024-2026

Revenues

3-4% increase p.a.

Based on current inflation and exchange rate expectations

EBITDA

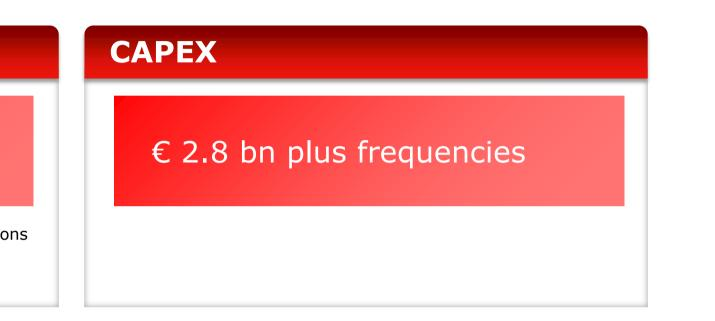
4-5% increase p.a.

Based on current inflation and exchange rate expectations

Dividend baseline

€ 0.32

Based on the Group's operational and financial development, the dividend level will be maintained or increased.







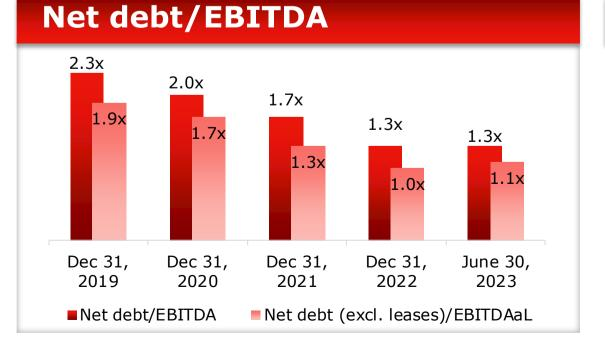


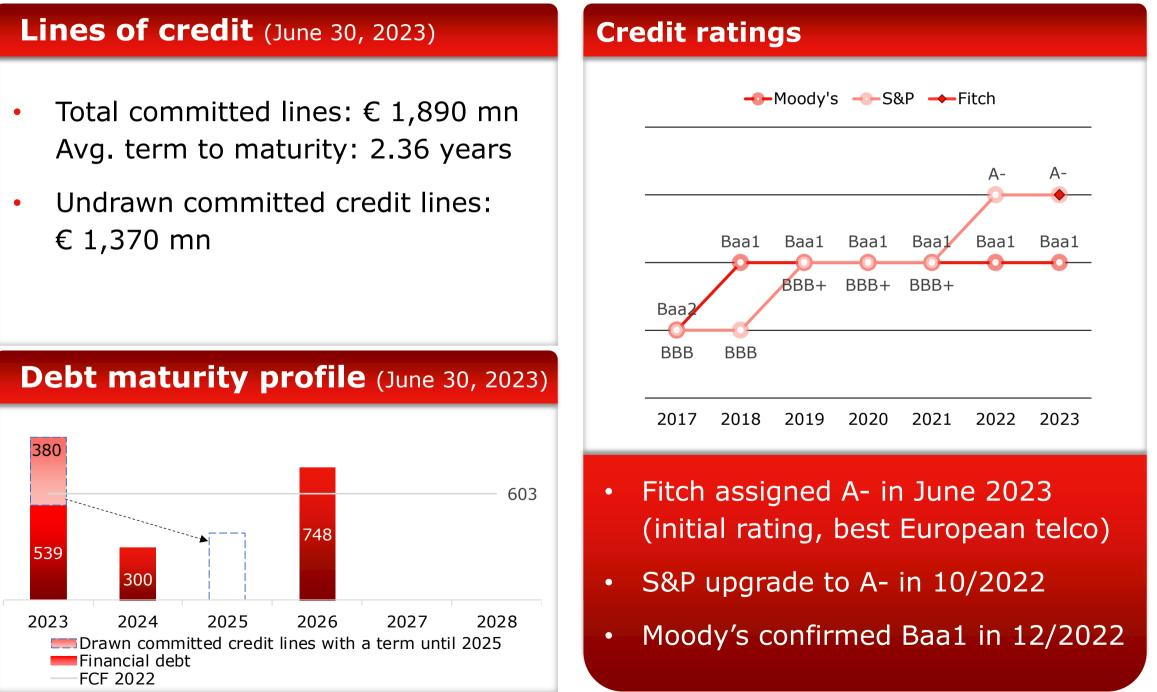
Conservative financial policy, investment-grade ratings

Overview (June 30, 2023)

- Total financial debt:€ 1,967 mn ٠
- Average cost of debt: 2.97% •
- Cash & cash equivalents: € 143 mn •
- Avg. term to maturity: 1.55 years •

- Undrawn committed credit lines: € 1,370 mn







Management Board



Alejandro Plater (*1967, Argentina)

- Board member since August 2015
 - o 2015-2018 as CEO, 2018-2023 as COO
- Before A1, senior roles at Ericsson
- Studied Economics at University of Buenos Aires, post-graduate studies at Columbia and Wharton as well as London Business School

Thomas Arnoldner (*1977, Austria)

Deputy

CEO

- Board member since September 2018 o 2018-2023 as CEO
- Before A1, board functions at Alcatel-Lucent Austria, **T-Systems Austria**
- Studied Business Management at Vienna University of • Economics & Business and at the Stockholm School of **Economics**







Thank VOU

Hans Lang Head of Investor Relations

E investor.relations@a1.group M +43 50 664 47500

